FERROXCUBE

DATA SHEET

Gapped SMD beadsSoft Ferrites

New data 2004 Nov 01



Gapped SMD beads

GAPPED SMD BEADS FOR POWER INDUCTORS

General data

ITEM	SPECIFICATION
Strip material	copper (Cu), tin (Sn) plated
Solderability	"IEC 60068-2-58", Part 2, Test Ta, method 1
Taping method	"IEC 60286-3", "EIA 481-1" and "EIA 481-2"

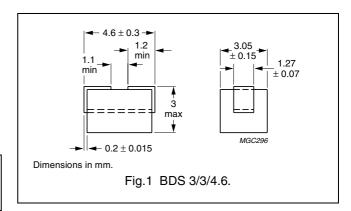
Grades, parameters and type numbers

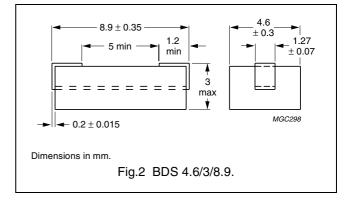
GRADE	L at 1 MHz	I _{max} ⁽¹⁾ (A)	TYPE NUMBER	
BDS 3/3/	(nH) ⁄4.6; mass ≈	0.15 g ⁽	2)	
3C96	50 ± 20 %	20	BDS3/3/4.6-3C96-A50	
	75 ± 20 %	15	BDS3/3/4.6-3C96-A75	
BDS 4.6/3/8.9; mass ≈ 0.5 g ⁽³⁾				
3C96	100 ± 20%	20	BDS4.6/3/8.9-3C96-A100	
	150 ± 20%	20	BDS4.6/3/8.9-3C96-A150	

Note

- 1. I_{max} is the saturation rated current.
- 2. DC resistance $< 0.6 \text{ m}\Omega$.
- 3. DC resistance <1.0 $m\Omega$

Mechanical data





Gapped SMD beads

RECOMMENDED DIMENSIONS OF SOLDER LANDS

Table 1 Reflow soldering

SIZE	DIMENSIONS (mm)				
SIZE	Α	В	С	D	
BDS 3/3/4.6	2.8	6.4	1.8	3.3	
BDS 4.6/3/8.9	7.0	10.8	1.9	3.3	

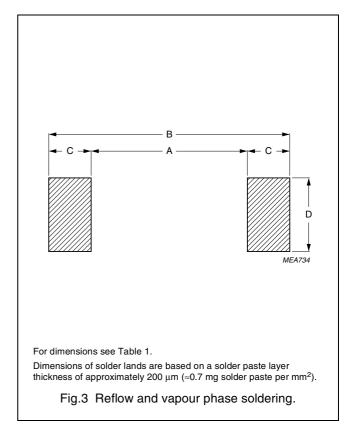
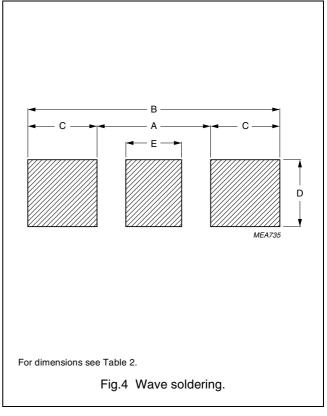
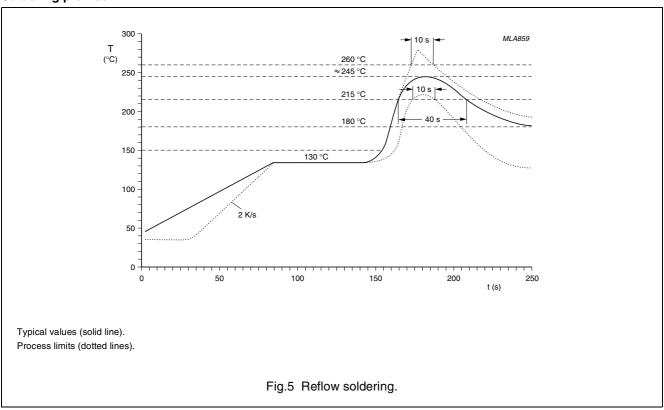


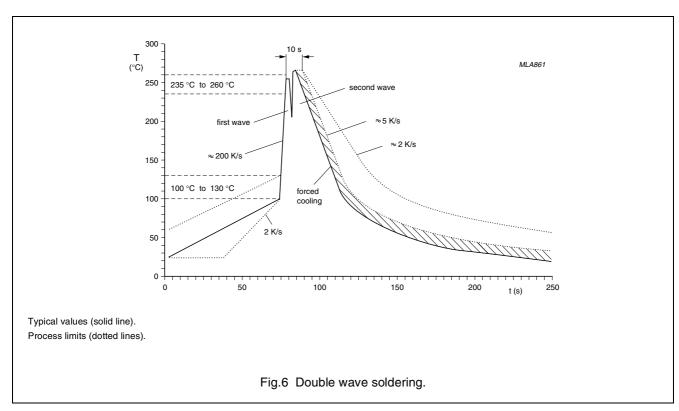
Table 2 Wave soldering

SIZE	DIMENSIONS (mm)				
SIZE	Α	В	С	D	Е
BDS 3/3/4.6	2.0	6.4	2.2	3.0	0.8
BDS 4.6/3/8.9	6.0	12.2	3.1	3.0	2.5



Soldering profiles





BLISTER TAPE AND REEL DIMENSIONS

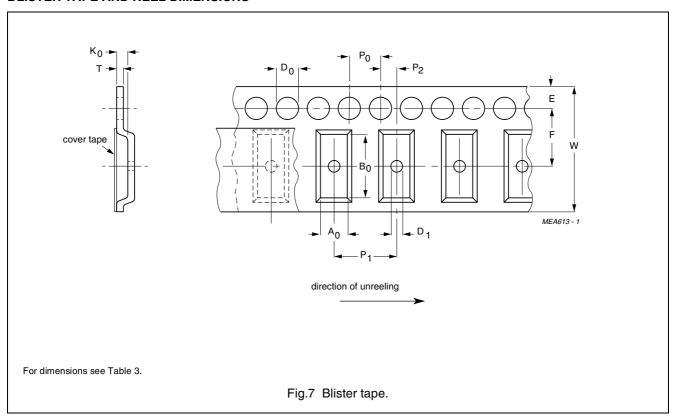


 Table 3
 Physical dimensions of blister tape; see Fig.7

0175	DIMENSIO	DNS (mm)		
SIZE	BDS3/3/4.6	BDS4.6/3/8.9		
A ₀	3.45 ±0.1	5.1 ±0.1		
B ₀	5.1 ±0.1	9.4 ±0.1		
K ₀	3.1 ±0.1	3.1 ±0.1		
Т	0.25 ±10%	0.3 ±0.05		
W	12.0 ±0.3	16.0 ±0.3		
E	1.75 ±0.1	1.75 ±0.1		
F	5.5 ±0.05	7.5 ±0.1		
D ₀	1.5 +0.1	1.5 +0.1		
D ₁	≥1.5	≥1.5		
P ₀	4.0 ±0.1	4.0 ±0.1		
P ₁	8.0 ±0.1 8.0 ±0.1			
P ₂	2.0 ±0.05	2.0 ±0.1		

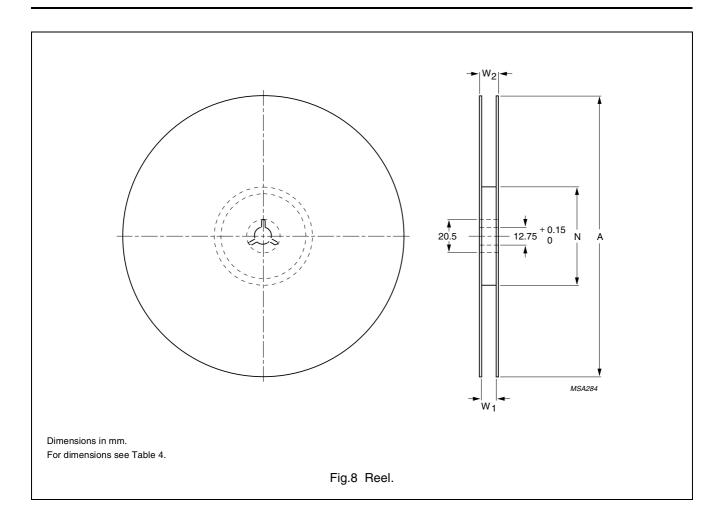


Table 4 Reel dimensions; see Fig.8

SIZE	DIMENSIONS (mm)			
SIZE	Α	N	W_1	W ₂
12	330	100 ±5	12.4	≤16.4
16	330	100 ±5	16.4	≤20.4

Gapped SMD beads

DATA SHEET STATUS DEFINITIONS

DATA SHEET STATUS	PRODUCT STATUS	DEFINITIONS
Preliminary specification	Development	This data sheet contains preliminary data. Ferroxcube reserves the right to make changes at any time without notice in order to improve design and supply the best possible product.
Product specification	Production	This data sheet contains final specifications. Ferroxcube reserves the right to make changes at any time without notice in order to improve design and supply the best possible product.

DISCLAIMER

Life support applications — These products are not designed for use in life support appliances, devices, or systems where malfunction of these products can reasonably be expected to result in personal injury. Ferroxcube customers using or selling these products for use in such applications do so at their own risk and agree to fully indemnify Ferroxcube for any damages resulting from such application.

PRODUCT STATUS DEFINITIONS

STATUS	INDICATION	DEFINITION
Prototype	prot	These are products that have been made as development samples for the purposes of technical evaluation only. The data for these types is provisional and is subject to change.
Design-in	des	These products are recommended for new designs.
Preferred		These products are recommended for use in current designs and are available via our sales channels.
Support	sup	These products are not recommended for new designs and may not be available through all of our sales channels. Customers are advised to check for availability.